

# The ECB is running out of policy space: Can fiscal policy help?

# Angela Capolongo\* • Daniel Gros

Economic Policy Unit, Centre for European Policy Studies (CEPS), Brussels, Belgium

Received: 20 January 2020 Revised: 28 June 2020 Accepted: 28 June 2020

#### Abstract

The European Central Bank is running out of instruments for addressing persistent low inflation. In this paper, we assess if a fiscal policy expansion could help the ECB reaching its target. Using ten mainstream models, we find only a modest and temporary impact of a fiscal deficit of 1% of GDP on inflation.

*Keywords*: low inflation; Euro Area; fiscal policy; ECB; DSGE models *JEL Classification Codes*: E58, E62, E31

## 1. Introduction

Given persistently low inflation, sluggish growth and global uncertainties, the ECB needs to provide further monetary stimulus. However, with interest rates already negative and strong opposition to further asset purchases (Financial Times, 13 September 2019), it seems to have run out of ammunition. This is why the former ECB President Draghi, in his last press conference, called for fiscal policy 'to do its part' (Draghi, 2019).

An additional argument in favor of fiscal stimulus concerns the strident complaints of German savers about negative rates (Bindseil et al., 2015). An expansionary fiscal policy would presumably drive interest rates higher. According to this line of argument 'the Germans' should thus favor a fiscal stimulus in their own interest.

In this paper, we provide a quantitative estimate on this claim to check whether an expansionary fiscal policy could provide a significant support to the ECB (and relief for German savers). There exist many different macroeconomic models allowing to study the effect of fiscal policies. We use the mainstream models used by central banks and international institutions. This allows us to test the proposition, made by ECB representatives, that a fiscal expansion would materially help achieving the inflation target within the type of models used by the ECB itself.

DOI: 10.17811/ebl.9.3.2020.216-220

<sup>\*</sup> Corresponding author. E-mail: angela.capolongo@gmail.com.

Citation: Capolongo, A., and Gros, D. (2020) The ECB is running out of policy space: Can fiscal policy help?, *Economics and Business Letters*, 9(3), 216-220.

## 2. A model comparison: The impact of fiscal policy

We perform our analysis using the Macroeconomic Model Data Base (MMB), which is an archive of macroeconomic models based on a common computational platform that provides a way to implement a systematic model comparison (Volker et al., 2006 and Volker et al., 2012). For our purposes, we selected all the models estimated or calibrated for the euro area economy, that allow us to study the impact of a fiscal policy shock (resulting in 10 models to be used). Among them, there are also two two-country (US and EA) models, which are two versions of the old model used by the ECB, the New Area Wide Model (see Table 1 part 3). For each model we accept the model-specific monetary policy rule.

The MMB allows us to compute the impact of a standard fiscal shock, namely a one percent increase in discretionary government expenditures (as % of GDP). A shock of 1% of GDP would be substantial, given that the average fiscal deficit in the euro area is already running at about 1% of GDP. Such a shock would thus bring the overall deficit, temporarily, to 2% of GDP. Given the limitations of the MMB comparison tool, we limit our analysis two the case of a temporary fiscal impulse without monetary accommodation, meaning that the central bank keeps its interest rate setting rule unchanged.

#### 3. Results

Figure 1 reports the average of the models' impulse response functions for inflation and interest rates<sup>1</sup> to a unit fiscal shock. The grey shaded area represents the dispersion among the responses of the different models. A first result is that that the grey area extends also into negative territory. In other words, a zero or even negative impact is always possible, at least according to some models. There is thus considerable model uncertainty.

The highest impact of a fiscal policy shock on both interest rate and inflation is obtained by using the European Commission QUEST III model, that is designed to include a detailed government sector. The smallest impact on inflation and the interest rate is found by using two recent models mainly built for analysing the unconventional monetary policy instrument, i.e. Christoffel et al. (2009) and Gelain (2010).

As our purpose is to obtain a view of the mainstream we concentrate on the average of the different results. The 'average model' result suggests that the magnitude of the (temporary) boost to inflation and interest rate coming from a fiscal expansion is positive, but quite limited.

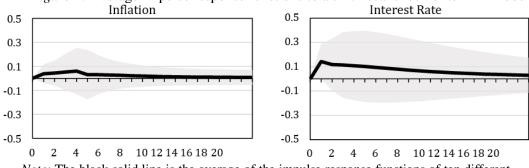


Figure 1. Average Impulse response functions to a unit fiscal shock of ten EA models.

*Note:* The black solid line is the average of the impulse response functions of ten different models calibrated or estimated for the euro area (listed in Table 1), and obtained using MMB. The grey shaded area represents the 95% confidence interval. The horizon period is twenty quarters.

<sup>&</sup>lt;sup>1</sup> The fiscal expansion would also increase output, but we are interested here only in how much a fiscal impulse could help the ECB achieving its inflation target and give German savers higher interest rates.

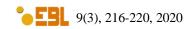


Figure 1 shows that, one period after the fiscal shock, the average peak impact on inflation is only about 4 basis points. A fiscal expansion would thus have essentially no significant impact on inflation. Fiscal policy 'doing its part' cannot bring inflation closer to 2%.

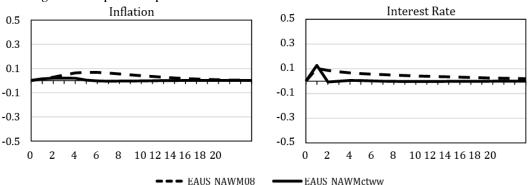
For the interest rate, the average impact would be 14 basis points, thus, somewhat higher than inflation, but even this is rather modest. If the aim of the operation were to allow the ECB to exit its negative rates, one would thus need a fiscal expansion of 3-4% of GDP, just to lift the interest rates, for a short period of time, above zero (the deposit rate is now -50 basis points: 4 times the peak impact of 14 bps would be 56 bps.).

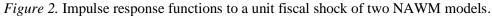
Concentrating only on the New Area Wide Model , which is the one used by the ECB (in two slightly different versions), we obtain broadly similar results as shown in Figure 2 below. In particular, the impact on inflation is again negligible and for the interest rate, the impact one quarter after the shock is similar for both models and at about 10 basis points close to the average response of Figure  $1^2$ .

Moreover, the small effects mentioned above refer to peak, i.e. temporary impacts. Not surprisingly, given the temporary nature of the assumed fiscal shock, the impact is also temporary. On average, the interest rate increases in the same quarter as the shock and then starts decreasing. Similarly, inflation stays above baseline for one year and then it falls back.

This should have been self-evident from the outset: a temporary boost from fiscal policy cannot solve the fundamental problem of the ECB, namely that longer term inflation expectations are so low. The inflation expectations over the next 10 years incorporated in so-called inflation swaps are now below 1%. And the inflation expected in five years, for the following five years is below 1.2%. The problem is thus not a temporary boost to inflation, but a sustained one. A temporary fiscal expansion cannot provide this.

It is an open question whether a permanent fiscal expansion could also provide a permanent boost to inflation. For permanent fiscal expansions, the literature has generally found a lower fiscal multiplier, defined as the ratio between the effect of the fiscal stimulus in terms of deviation of real GDP from baseline GDP and the size of the stimulus itself (e.g. Coenen et al, 2012). This would imply that the peak impact of a permanent fiscal expansion on inflation might be even lower than for the temporary one analysed here.





*Note:* The dashed line is impulse response function of the model by Coenen et al. (2008), and the solid line is the response of the model by Cogan et al. (2013), obtained using MMB. The horizon period is twenty quarters.

 $<sup>^{2}</sup>$  Our results are confirmed by a comparative study made by Coenen et al., 2012. They simulate a fiscal shock in seven models, which are used by policymaking institutions. This study finds that without monetary accommodation, i.e. if the ECB keeps its interest rate setting rule unchanged, the impact on inflation is below 0.2 for the four models considered by these authors (see Figure 5 panel 1 in Coenen et al. 2012). However, if the ECB suspends its normal rate setting reaction function, the impact would be about twice as high (Figure 5 panel 2 in Coenen et al. 2012).

| Tuble 1. List of models used in the unarysis (with yeision 5.0). |  |
|--|--|
| NK_CKL09   | Christoffel et al. (2009)                                  |
| NK_GHP16   | Gnocci and Pappa (2016)                                    |
| EA_SW03  | Smets and Wouters (2003)                                   |
| EA_QUEST3  | QUEST III Euro Area Model of the DG-ECFIN EU, Ratto et     |
|  | al. (2009)   |
| EA_CKL09   | Christoffel et al. (2009)                                  |
| EA_GE10  | Gelain (2010)  |
| EA_PV16  | Priftis and Vogel (2016)                                   |
| EA_PV17  | Priftis and Vogel (2017)                                   |
| EAUS_NAWM08  | Coenen et al. (2008), New Area Wide model of Euro Area and |
|  | USA  |
| EAUS_NAWMctww  | Cogan et al. (2013)  |

Table 1. List of models used in the analysis (MMB Version 3.0).

#### 4. Conclusion

The result that a fiscal expansion is unlikely to have a strong impact on inflation should not surprise, given the large body of research finding that the Phillips curve has flattened (e.g. Blanchard et al., 2015). Lane (2019) also finds estimates of the Philips curve across various measures of economic slack of between 0.10 to 0.15, which is just slightly above the average peak impact of 0.08 found here if we assume that the average multiplier (reaction of output to a fiscal expansion) is close to 1.

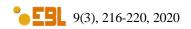
The overall conclusion is clear: one would need a very large fiscal deficit to have even a modest impact on inflation or interest rates. Fiscal policy alone cannot save the ECB.

## Acknowledgments

Support from the Deutsche Bundesbank is gratefully acknowledged. The views expressed are attributable only to the authors in a personal capacity and not to any institution with which they are associated

## References

- Bindseil, U., Domnick, C., and Zeuner, J. (2015) Critique of Accommodating Central Bank Policies and the 'Expropriation of the Saver', *ECB Occasional Paper*, no. 161.
- Blanchard, O., Cerutti, E., and Summers, L. (2015), Inflation and activity-two explorations and their monetary policy implications, *National Bureau of Economic Research*, no. w21726.
- Christoffel, K., Kuester, K., and Linzert, T. (2009) The role of labor markets for euro area monetary policy, *European Economic Review*, 53, 908–936.
- Coenen, G., Erceg, C. J., Freedman, C., Furceri, D., Kumhof, M., Lalonde, R., Laxton, D., Linde, J., Mourougane, A., Muir, D., Mursula, S., de Resende, C., Roberts, J., Roeger, W., Snudden, S., Trabandt, M., and in't Veld, J. (2012) Effects of fiscal stimulus in structural models, *American Economic Journal: Macroeconomics*, 4, 22–68.
- Coenen, G., McAdam, P., and Straub, R. (2008) Tax reform and labour-market performance in the euro area: A simulation-based analysis using the New Area-Wide Model, *Journal of Economic Dynamics & Control*, 32(8), 2543–2583.
- Cogan, J., Taylor, J., Wieland, V., and Wolters, M. (2013) Fiscal consolidation strategy, *Journal of Economic Dynamics and Control*, 37, 404–421.
- Draghi, M. (2019). Introductory statement to the press conference, *European Central Bank*, Frankfurt am Main, 12 September 2019.



- Financial Times (2019) *Draghi faces chorus of criticism over fresh stimulus*, September 13 2019.
- Gelain, P. (2010) The external finance premium in the euro area: A dynamic stochastic general equilibrium analysis, *North American Journal of Economics and Finance*, 21, 49–71.
- Gnocci, Stefano, D. H., and Pappa, E. (2016) Housework and fiscal expansions, *Journal of Monetary Economics*, 79, 94–108.
- Lane, P. (2019) 50th Anniversary Conference of the Money, Macro & Finance Research Group, London, London School of Economics, 4 September 2019.
- Priftis, R., and Vogel, L. (2016) The portfolio balance mechanism and QE in the euro area, *Manchester School, University of Manchester*, 84 (S1), 84–105.
- Priftis, R., and Vogel, L. (2017) The macroeconomic effects of the ECB's evolving QE programme: a model- based analysis, *Open Economies Review*, 28 (5), 823–845.
- Ratto, M., Roeger, W., and in 't Veld, J. (2009) QUEST III: An estimated open-economy DSGE model of the euro area with fiscal and monetary policy, *Economic Modelling*, 26(1), 222–233.
- Smets, F., and Wouters, R. (2003) An estimated dynamic stochastic general equilibrium model of the euro area, *Journal of the European Economic Association*, 1(5), 1123–1175.
- Wieland, V., Cwik, T., Müller, G. J., Schmidt, S., and Wolters, M. (2012) A New comparative approach to macroeconomic modeling and policy analysis, *Journal of Economic Behavior and Organization*, 2012, 83, 523-541.
- Wieland, V., Afanasyeva, E., Kuete, M., and Yoo, J. (2016) New methods for macro-financial model comparison and policy analysis, *Handbook of Macroeconomics*, 2, 1241-1319.

